https://doi.org/10.3176/oil.2007.2.02

H₂S REMOVAL FROM SOUR LIQUEFIED PETROLEUM GAS USING JORDANIAN OIL SHALE ASH

R. SHAWABKEH*, A. HARAHSHEH

Department of Chemical Engineering, Mutah University Al-Karak, 61710 Jordan

Oil shale ash was used to adsorb hydrogen sulfide from liquefied petroleum gas (LPG). Fixed mass of ash of particle size $500-710 \mu m$ showed a sorption capacity of 30 mg H_2S per liter of LPG and one gram of ash from 150 ml LPG containing 467 ppm H_2S . This value increased with increasing the volume of spiked gas and decreasing the particle size of the ash, while it decreased with increasing bed temperature. Ash samples did not adsorb hydrocarbons.

Introduction

Emission of toxic gases into the atmosphere is a primary source of air pollution. Combustion of heavy oil, coal and oil shale, as well as smelting operation, manufacturing of sulfuric acid and metallurgical processes are the main sources of discharge of these gases into the atmosphere. Once these gases enter the troposphere, they react with the molecules of water and oxygen to form acid rain. The presence of these gases in natural gas is the root for many major problems in the gas-processing industry. Hydrogen sulfide, for example, is certainly a highly hazardous material as it is flammable and poisonous to humans and animals, lethal dosis exceeding 1000 ppm. Therefore, it is required to treat clean sour gases from such pollutants and decrease its concentration in the rain.

Consequently, several attempts were made to diminish the discharge of acidic gases, in general, into the atmosphere. The removal technique most widely used is chemical absorption – treatment of acidic gas with amine solutions (MEA, DEA, MDEA) in absorption towers. Although chemical absorption is the most commonly used separation process in petrochemical industries, this method suffers from numerous problems including: high energy demand, corrosion, and susceptibility to foaming. Alternatively, adsorption process is used effectively. Numerous adsorbents are used to

-

^{*} Corresponding author: e-mail address rshawabk@mutah.edu.jo

110 R. Shawabkeh, A. Harahsheh

remove these toxicants from sour gases. Activated carbon is intensively used in treatment of sulfur dioxide [1–3], carbon dioxide [4–6], and hydrogen sulfide in upstream gases [7–9]. Other adsorbents such as Ca(OH)₂-fly ash mixtures [10], CuO/Al₂O₃ catalyst sorbent [11], titanium dioxide [12], clinoptilolite [13] and synthetic and natural zeolite [14–16] are also used. Unlike activated carbon, all the mentioned adsorbents contain either metal oxides or hydroxides.

Oil shale resources in Jordan are large. It is estimated that 50 billion tons of oil shale can be mined in open pits. Thermal treatment of oil shale yields enormous amounts of ash. In this work the feasibility of oil shale ash as adsorbent for cleaning LPG from hydrogen sulfide is studied.

Experimental

Oil shale samples were brought from El-Lajjun deposit, Jordan. The rock samples were crushed, sieved to different particle sizes and stored in closed containers for further usage. Ashing of oil shale was performed by placing a fixed weight of known size oil shale into a muffle furnace operated at 950 °C for 8 h, the ash formed was directly placed into closed containers to prevent hydration. Untreated LPG was brought from Jordan petroleum refinery (JOPETROL). All chemicals were analytical-grade reagents from Scharlau, Spain. All glassware was Pyrex washed several times with soap and deionized water to remove any adhered impurities.

Sorption procedure was carried out by placing 0.3 g oil shale ash of different particle sizes (from 45 μm to 1.2 mm) into a glass tube (0.5 cm ID, 15 cm length). The tube is surrounded by a glass jacket, and controlled-temperature water is circulating through this jacket to maintain isothermal conditions (Fig. 1). Dry air enters the bed from the bottom of the column at

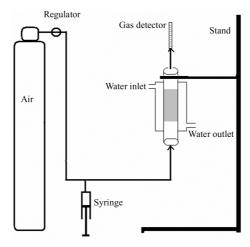


Fig. 1. Fixed-bed adsorption apparatus.

a constant flow rate of 1 L/min, while H_2S tube detectors (Gastec-4H, Japan) are attached to determine the concentration of H_2S at the other end of the glass bed. Samples of LPG of known volumes containing fixed concentration of H_2S were injected into the upstream of the column. The concentration of H_2S at the entrance and the exit of the column was measured after each injection, and the difference in concentration between the inlet and outlet streams was calculated. Similar procedure was used to determine sorption capacity of ash against hydrocarbons using a Gastec-103 tube detector. All the experiments were repeated at different temperatures of the bed, masses and particle sizes using dry and wet ash.

Results and discussion

Samples of oil shale were tested in Royal Scientific Society of Jordan for their chemical composition (Table 1). The samples containing much silica, alumina and calcium oxide were ashed at 950 °C for 8 hours to evaporate water and organic matter.

Table 1. Chemical composition of oil shale ash from El-Lajjun area

Component	SiO_2	Al_2O_3	Fe_2O_3	P_2O_5	CaO	MgO	CO_3	S	TiO_2	Na ₂ O
wt.%	19.6	3.4	1.6	2.9	41.6	1.8	26.0	2.6	0.3	0.1

Adsorption of H_2S was established by introducing a fixed volume of LPG containing hydrogen sulfide into the ash bed. The composition of LPG is shown in Table 2. The untreated gas (mainly propane and butane) contains 467 mg/L H_2S . The exit stream was attached to the Gastec tube detector to monitor the variation in concentration of H_2S .

Table 2. Chemical composition of untreated LPG, vol.%

Component	Concentration				
Methane	0.0				
Ethane	0.0				
Propane	0.017				
i-Butane.	42.334				
<i>n</i> -Butane	27.748				
Propylene	13.725				
Butene-1	7.709				
t-Butene-2	6.716				
cis-Butene-2	0.776				
<i>i</i> -Pentane	0.935				
<i>n</i> -Pentane	0.049				
H ₂ S, ppm	467				

Figure 2 shows the effect of particle size of dry ash on absorption of H_2S . The smaller are the particles, the more H_2S is absorbed. However, when particle size approaches $710\,\mu m$, uptake effectiveness decreases, as shown by comparing the effect of particles of the size $500-710\,\mu m$ and $710-1400\,\mu m$. Increasing sorption capacity with decreasing particle size is attributed to higher surface area of the contact between gas molecules and active sites of ash particles. In general the maximum uptake 30 mg per liter of LPG and one gram of ash was achieved treating 150 ml LPG with ash particles of the size $500-710\,\mu m$.

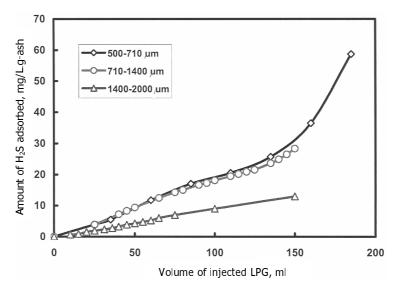


Fig. 2. Effect of particle size of dry ash on adsorption of H₂S from LPG stream.

The effect of temperature on adsorption of H_2S was investigated using dry ash (Fig. 3). It is shown that as the temperature of the system decreases, there is a noticeable increase in sorption capacity. This is expected because the higher temperature favors gas-phase interaction with ash due to the T-S entropy term in the free energy expression [17]. Thermodynamics would suggest that the most active sites would be occupied first providing the greatest heat of adsorption. Thus, it is to be expected that the heat evolved per mole of H_2S at low coverage would be higher than the heat evolved at high coverage.

Effect of wetting of ash was also considered in determination of H_2S uptake. The obtained results are plotted in Fig. 4. As one can see, the increase in water content of the ash sample noticeably increases the amount of H_2S uptake. This is due to the fact that wet ash absorbs gas molecules, which facilitate migration of dissolved gas into its microspores. As the

injection volume of H_2S increases, the difference between uptake by wet and dry ash will also increase. This could be attributed to competition of gas molecules on the ash surface, that increases collision forces between these molecules. As a result, it enhances gas uptake with increasing of spiked amount of LPG.

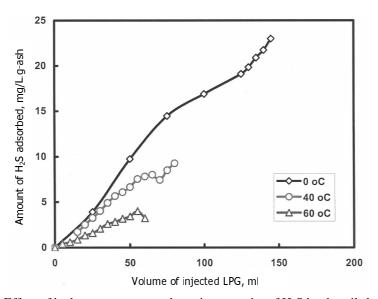


Fig. 3. Effect of bed temperature on adsorption capacity of H_2S by dry oil shale ash.

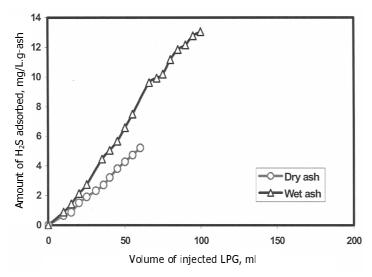


Fig. 4. Effect of wetting of ash on H₂S uptake.

Figure 5 compares the ability of both wet and dry ash to adsorb hydrocarbon gases from LPG streams. The result indicates that injected hydrocarbons can escape into the detector through the bed without adsorption. This is because of hydrophobic nature of these hydrocarbons compared with that of hydrophilic H_2S . Moreover, ash itself is hydrophilic as it contains much metal oxides which attract H_2S and repulse hydrocarbons.

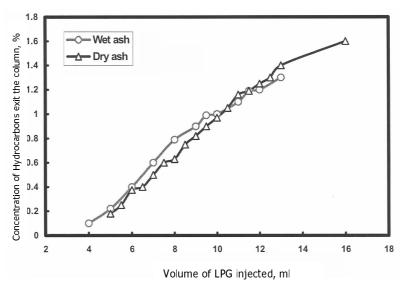


Fig. 5. Adsorption of hydrocarbons by oil shale ash.

Conclusion

Untreated liquefied petroleum gas containing H_2S was passed through the bed of oil shale ash. The rate of H_2S uptake was directly affected by the amount of gas passing through the bed, temperature of the system and particle size of ash. This process is economical, safe and efficient.

Acknowledgments

The authors would like to acknowledge Japan International Cooperation Agency (JICA) and Dr. Toshi Imahama, the senior volunteer at the department of chemical engineering at Mutah University, for his generous support to this research.

REFERENCES

- 1. *Bouzaza*, A., *Laplanche*, A., *Marsteau*, S. Adsorption-oxidation of hydrogen sulfide on activated carbon fibers: effect of the composition and the relative humidity of the gas phase // Chemosphere. 2004. Vol. 54, No. 4. P. 481–488.
- 2. *Jia.*, *G.*, *Aik*, *L*. Adsorption of sulphur dioxide onto activated carbon prepared from oil-palm shells with and without pre-impregnation // Sep. Purif. Technol. 2003. Vol. 30, No. 3. P. 265–273.
- 3. *Tang, Q., Zhang, Z., Zhu, W., Cao, Z.* SO₂ and NO selective adsorption properties of coal-based activated carbon // Fuel. 2005. Vol. 84, No. 4. P. 461–465.
- 4. *Lucas, S., Calvo, M., Palencia, C., Cocero, M.* Mathematical model of supercritical CO₂ adsorption on activated carbon: Effect of operating conditions and adsorption scale-up // J. Supercrit. Fluids. 2004. Vol. 32, No. 1. P. 93–201.
- 5. *Przepiórski, J., Skrodzewicz, M., Morawski, A.* High temperature ammonia treatment of activated carbon for enhancement of CO₂ adsorption // Appl. Surface Sci. 2004. Vol. 225, No. 1. P. 235–242.
- 6. Steriotis, T., Stefanopoulos, K., Kanellopoulos, N., Mitropoulos, A., Hoser, A. The structure of adsorbed CO₂ in carbon nanopores: a neutron diffraction study // Colloids Surf. A: Physicochemical and Engineering Aspects. 2004. Vol. 241, No. 1. P. 239–244.
- 7. Bagreev, A., Menendez, J., Dukhno, I., Tarasenko, Y., Bandosz, T. Bituminous coal-based activated carbons modified with nitrogen as adsorbents of hydrogen sulfide // Carbon. 2004. Vol. 42, No. 3. P. 469–476.
- 8. *Boudou, J., Chehimi, M., Broniek, E., Siemieniewska, T., Bimer, J.* Adsorption of H₂S or SO₂ on an activated carbon cloth modified by ammonia treatment // Carbon. 2003. Vol. 41, No. 10. P. 1999–2007.
- 9. *Lee, W., Reucroft, P.* Vapor adsorption on coal- and wood-based chemically activated carbons: (III) NH₃ and H₂S adsorption in the low relative pressure range // Carbon. 1999. Vol. 37, No. 1. P. 21–26.
- 10. *Davini*, *P*. Investigation of the SO₂ adsorption properties of Ca(OH)₂-fly ash systems // Fuel. 1996. Vol. 75, No. 6. P. 713–716.
- 11. Laperdrix, E., Costentin, G., Saur, O., Lavalley, J., Nédez, C., Savin-Poncet, S., Nougayrède, J. Selective oxidation of H₂S over CuO/Al₂O₃: Identification and Role of the Sulfurated Species formed on the Catalyst during the Reaction // J. Catal. 2000. Vol. 189, No. 1. P. 63–69.
- 12. *Yanxin, C., Yi, J., Wenzhao, L., Rongchao, J., Shaozhen, L., Wenbin, H. //* Adsorption and interaction of H₂S/SO₂ on TiO₂ // Catalysis Today. 1999. Vol. 50, No. 1. P. 39–47.
- 13. *Yasyerli, S., Ar, I., Dogu, G., Dogu, T.* Removal of hydrogen sulfide by clinoptilolite in a fixed bed adsorber // Chem. Eng. Process. 2002. Vol. 41, No. 9. P. 785–792.
- 14. *Ferino, I., Monaci, R., Rombi, E., Solinas, V., Burlamacchi, L.* Temperature-programmed desorption of H₂S from alkali-metal zeolites // Thermochim. Acta. 1992. Vol. 199. P. 45–55.
- 15. Khulbe, K., Mann, R. Interaction of V_2O_5 -NaY zeolite with H_2S and SO_2 // Zeolites. 1994. Vol. 14, No. 6. P. 476–480.

R. Shawabkeh, A. Harahsheh

- 16. *Karge, H., Raskó, J.* Hydrogen sulfide adsorption on faujasite-type zeolites with systematically varied Si-Al ratios // J. Colloid Interface Sci. 1978. Vol. 64, No. 3. P. 522–532.
- 17. *Schroeder, K.* Sequestration of Carbon Dioxide in Coal Seams. http://www.netl.doe.gov/publications/proceedings/01/carbon_seq/3a4.pdf.

Presented by V. Oja Received October 12, 2006